Metodo di Esercizi Tecnici.


Libro V.


Le seste, le ottave e gli accordi.


PARTE PRIMA.


B. Muge ini. 1. Esercizi preparatori per l'esecuzione delle seste legate. Lentamente.


This text and the graphics disappear when printing (CNTR+P). This file should be opened only with Adobe® products to be sure it is printed correctly No commercial uses allowed for this file. To obtain license(s) for commercial purposes please contact us through the website http://classicaland.com
























This text and the graphics disappear when printing (CNTR+P). This file should be opened only with Adobe® products to be sure it is printed correctly. No commercial uses allowed for this file. To obtain license(s) for commercial purposes please contact us through the website http://classicaland.com.








 Ω_{13}





15





L'allievo potra esercitarsi anche nell' esecuzione delle scale per seste disgiunte servendosi della diteggiatura fissata per le scale di doppie seste. Diamo l'esempio della scala di do maggiore.





18 3. Le scale cromatiche in moto retto e contrario per doppie seste maggiori e méori. 1 In moto retto per seste minori.

This text and the graphics disappear when printing (CNTR+P). This file should be opened only with Adobe® products to be sure it is printed correctly.

No commercial uses allowed for this file. To obtain license(s) for commercial purposes please contact us through the website http://classicaland.com.

